Journal of Applied Pharmaceutical Science



Available online at www.japsonline.com

ISSN: 2231-3354 Received on: 31-01-2012 Revised on: 06-01-2012 Accepted on: 09-02-2012

Mukesh Kr. Singh, Gaurav Khare, Shiv Kr. Iyer, Gotmi Sharwan and D. K. Tripathi Rungta College of Pharmaceutical Sciences & Research, Kohka Road, Kurud, Bhilai-491024, India.

For Correspondence Mukesh Kumar Singh Assistant Professor, Rungta College of Pharmaceutical Sciences & Research, CSVTU, Bhilai, C.G., India. Contact: +91-9691699320

Clerodendrum serratum: A clinical approach

Mukesh Kr. Singh, Gaurav Khare, Shiv Kr. Iyer, Gotmi Sharwan and D. K. Tripathi

ABSTRACT

Clerodendrum serratum Linn. (Family: Verbenaceae) is very widely distributed in tropical and subtropical regions of the world. Ethno-medicinal importance of the plant has been reported in various indigenous systems of medicines like Ayurveda, Siddha and Unani for the treatment of various life-threatening diseases such as syphilis, typhoid, cancer, jaundice and hypertension. Some of the chief constituents found in the plant are D-mannitol, hispidulin, cleroflavone, apigenin, scutellarein, serratagenic acid, acteoside, verbascoside, oleanolic acid, clerodermic acid, γ -sitosterol, β -sitosterol, cholestanol, clerosterol, campesterol and 24-ethyl cholesterol. Traditionally, it has been also used as anti-rheumatic, anti-asthmatic, febrifuge, in cephalagia and ophthalmia. The roots of *C. serratum* are also used as anti-oxidant, anti-bacterial, and anti-fungal. Besides these the antimicrobial value of this herbal plant have also been reported in its stems and leaves. These reports are very encouraging and indicate that herb should be studied more expensively for its therapeutic benefits.

Keywords: *Clerodendrum serratum*, anti-oxidant, anti-bacterial, anti-hypertensive, anti-cancer, anti-syphilis.

INTRODUCTION

According to World Health Organization (WHO), medicinal plants would be the best source to obtain a variety of drugs. About 80% of individuals from developed countries use traditional medicine, which has compound derived from medicinal plants. Therefore, such plants should be investigated to better understand their properties, safety and efficiency. Plants produce a diverse range of bioactive molecules, making them a rich source of different types of medicinal compound; have continued to play a dominant role in the maintenance of human health, since ancient times. Over 50% of all modern clinical drugs are of natural product origin and it also plays an important role in drug development programs in the pharmaceutical industry. Plants are the basic source of knowledge of modern medicine. The basic molecular and active structures for synthetic fields are provided by rich natural sources. This made worldwide interest in medicinal plants reflects recognition of the validity of many traditional claims regarding the value of natural product in health care. Most of the drugs derived from plants were developed because of their use in traditional medicine. India's use of plants for health care dates back close to 5000 years. About 8000 herbal remedies have been codified in the Ayurveda, which is still in use in many dispensaries today (Baker *et al.*, 1995 and Reddy *et al.*, 2001).

Clerodendrum serratum Linn.: The Plant

Clerodendrum serratum Linn. is a genus of flowering plants in the Verbenaceae family. Estimates of number of species in *Clerodendrum* vary widely, about 450 (Rahman *et al.*, 2007). The genus is native to tropical and warm temperate regions of the world, with most of the species occurring in tropical Africa and southern Asia, but some in the tropical Americas and northern Australia, and a few extending north into the temperate zone in eastern Asia (Mabberley *et al.*, 2008).



Fig. Clerodendrum serratum The plant.

Vernacular names (Ayurvedic Pharmacopoeia) Bengali: Bamunhatee, Bamanhatee, Bhuijam English: Blue glory, Beetle killer Gujarati: Bharangee Hindi: Bharangi Kannada: Gantubarangee Malayalam: Cheruthekku Marathi: Bharangee, Bharang Oriya: Chinds Punjabi: Bhadangee Sanskrit: Angaravalli, Padma, Brahmanayashtika, Barbura Tamil: Cheruteku Telugu: Ganttubrarangee Urdu: Bharangi, Baharangi

Taxonomy (Zipcodezoo, Wikipedia)

Domain: Eukaryota Kingdom: Plantae Sub-kingdom: Viridaeplantae Phylum: Tracheyophyta Sub-phylum: Euphyllophytina Infraphylum: Radiatopses Division: Angiospermae Class: Magnoliopsida Subclass: Lamiidae Order: Lamiales Family: Lamiaceae/ Verbenaceae Sub-family: Ajugoideae Genus: Clerodendrum Species: serratum

Macroscopy

Clerodendrum serratum is a slightly woody shrub with blunty stems and branches. This tree are about 2-8 ft high. It is annual or perennial, usually aromatic (Findmeacure, Ayurvedic Pharmacopoeia, Zipcodezoo).

Root: Mature root hard, woody, cylindrical; upto 5 cm thick; external surface light brown having elongated lenticels.

Stem: Usually quadrangular (four-angled).

Bark: Thin and easily separated from a broad wood which shows marked medullary rays and concentric growth rings in a transversely cut surface; short fractures; acrid taste.

Leaf: Leaves usually three at a node, sometimes opposite oblong or elliptic, serrate, alternate without stipules.

Flower: Blue, many in long cylindrical thyrsus. They are bisexual, zygomorphic, rarely sub-actinomorphic, bracteolate or not. Corolla with a slender tube,lobe-5, spreading; stamens epipetalous, 4 or 2, free; anther 1 or 2-celled usually dehiscing longitudinally; disc persistent. Ovary superior, 2-celled and each cell 2-ovuled; and style sub-terminal and gynobasic.

Fruit: Four lobed purple durpe. *Seed:* With or without endosperm.

Pollination

Clerodendrum serratum has an unusual pollination syndrome which avoids self-pollination. This mating system combines dichogamy and herkogamy. The flowers are protandrous. When the flower opens, the stamens stand erect, parallel to the central axis of the flower, while the style bends over, holding the stigma beyond the rim of the corolla. After the pollen is shed, the stamens curl up or bend over, and the style straightens out, bringing the stigma to the center of the flower (Wikipedia).

PHYTOCHEMISTRY

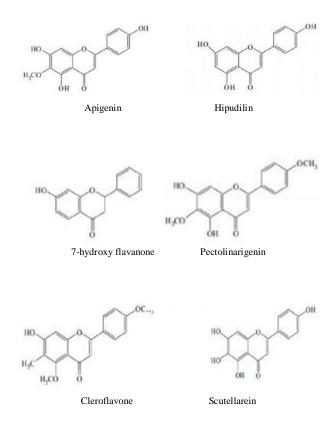
The major groups of chemical constituents present in the *Clerodendrum* genus are carbohydrates, phenolics, flavonoids, terpenoids and steroids.

Carbohydrates

Generally, D-mannitol have been found in the roots of the plant (Shrivastava *et al.*, 2007).

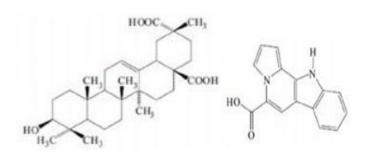
Flavonoids

Flavonoids are further sub-grouped into catechins, leucoanthocyanidins, flavanones, flavanonols, flavones, anthocyanidins, flavanols, chalcones, aurones and isoflavones. These isolated flavonoids like hispidulin and cleroflavone possess potent anti-oxidant, anti-microbial, anti-asthmatic, anti-tumor and CNS-binding activities. Other flavonoids isolated from plants are apigenin, 7-hydroxy flavanone, scutellareinand pectolinarigenin (Shrivastava *et al.*, 2007; Harbone, 1984; Mann *et al.*, 1984).



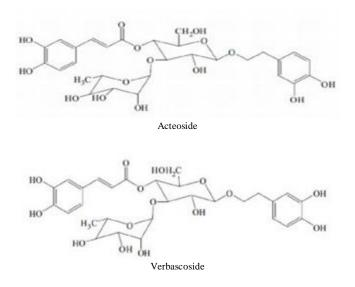
Phenolics

The phenolic compounds in the genus *Clerodendrum* are found in both free as well as bound to sugar moieties. Some of the phenolic compounds isolated were serratagenic acid, acteoside, indolizino and verbascoside which possess biologically activities such as anti-oxidant, anti-microbial, anti-proliferative, antihypertensive and anti-cancer activities (Shrivastava N. *et al.*, 2007; Harbone J.B., 1984; Mann J. *et al.*, 1984).



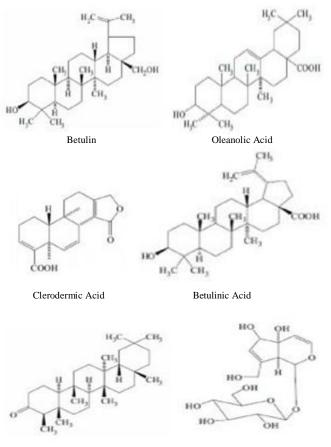


Indolizion [8,7-B] Indole 5-Carboxlic Acid



Terpenes

Terpenoids are generally found to be bound to sugar moieties by a glycoside linkage. Usually they are present as glycosides in their β -D-glucosidic form. Some of the terpenes isolated from plant like betulin, oleanolic acid, clerodermic acid, betulinic acid, friedelin and monomelittoside had weak CNS activity, strong molluscicidal and fungitoxic activities (Shrivastava *et al.*, 2007; Harbone, 1984; Mann *et al.*, 1984).

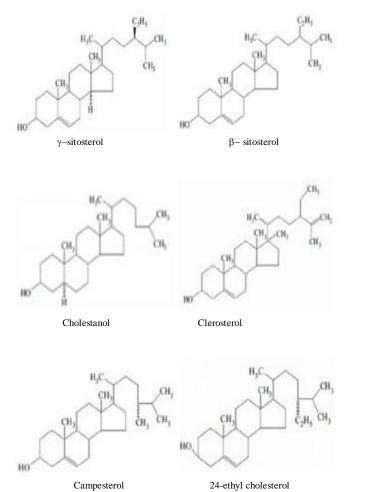


Firedelin

Monomelittoside

Steroids

Steroids are terpenes based on the cyclopentane perhydroxy phenanthrene ring. Chiefly, γ -sitosterol, β -sitosterol, cholestanol, clerosterol, campesterol and 24-ethyl cholesterol were reported to be isolated from the plant (Shrivastava N. *et al.*, 2007; Banerjee S.K. *et al.*, 1969).



ETHNOMEDICINAL/ TRADITIONAL USES

- Roots and leaf extracts of *C. serratum* has been used for the treatment of rheumatism, asthma and other inflammatory diseases (Hazekamp A. *et al.*, 2001).
- The roots of the plant have been claimed to be used in dyspepsia, seeds in dropsy and leaves as a febrifuge and in cephalagia and ophthalmia (The Useful Plants of India, 1992).
- Aqueous extracts of leaves of *C. serratum* possess bronchodilator property (Kirtikar K.R. *et al.*, 1992; Steane D.A. *et al.*, 1999).
- Previous studies suggests that apigenin-7-glucoside has demonstrated anti-inflammatory, antimicrobial, hepato-protective and anti-diarrheal properties. The compound also showed significant protection against Alzheimer's disease in mice (Babenko *et al.*, 2008; Havsteen, 1983; Patil *et al.*, 2003; Pareira *et al.*, 2007; Fuchs *et al.*, 1993).

PHARMACOLOGICAL ACTIVITIES

Antioxidant activity

In DPPH radical scavenging assay, *Clerodendrum* serratum root at various concentrations (50, 100, 150, 200, 250 µg/ml) and ascorbic acid (50, 100, 150, 200, 250 µg/ml) showed the significant inhibitory activity with IC₅₀ value 175 and 137 respectively. In reducing power assay, a linear increase in reducing power was observed over the concentration range 20-120 µg/ml sample, equivalent to 20 -120 µg/ml ascorbic acid. The inhibition of 73.32 \pm 0.002%, and 64.49 \pm 0.242% was observed for ascorbic acid (standard) and ethanolic extract of root (test) respectively at maximum concentrations (Bhujbal *et al.*, 2009).

Anticancer activity

Aqueous extract and methanolic extract of roots of *Clerodendrum serratum* were screened for *in vivo* anticancer activity using Dalton's Lymphoma Ascites (DLA) cell model at the dose 100 mg and 200 mg/kg body weight. The parameters were analyzed mean survival time, percentage increase in life span, body weight analysis, hematological parameters and biochemical parameters. The study revealed that methanolic extract exhibit significant anticancer activity as compared to aqueous extract. It is used in treatment of fevers, rheumatism and dyspepsia (Zalke *et al.*, 2010).

Antibacterial activity

The ethanol extract of roots of the plant have been screened for their antibacterial activity. The extract (7.5 mg/disc) showed broad-spectrum antibacterial activity against gram positive and gram negative bacteria. The results were compared with the standard drug streptomycin (10 μ g/disc). The zone inhibition was found to be increased with the increase in concentration of the extract and thus exhibiting concentration dependent activity (Mackei and McCartney, 1996).

Anti-inflammatory activity

The ethanolic root extract of *C. serratum* showed significant anti-inflammatory activity in carrageenan-induced oedema in rats, and also in the cotton pellet model in experimental mice, rats and rabbits at concentrations of 50, 100 and 200 mg/kg (Narayanan *et al.*, 1999).

Wound healing activity

Ethanolic extracts of roots and leaves of *Clerodendrum serratum* were obtained and their wound healing potency was evaluated on Albino rats. The results shows higher wound healing potancy of root extract as compared to leaf extract (Vidyai *et al.*, 2005).

CONCLUSION

This review paper describes the study of the plant *Clerodendrum serratum*. The study focussed on the botany, phytochemistry, ethnomedicinal and pharmacological activities of

the plant. The chemical constituents such as carbohydrates, flavonoids, phenolics, steroids, and terpenes were found. The plant was found to be useful as anti-inflammatory, anti-cancer, hepatoprotective, anti-diarrheal and for its anti-microbial properties. The above data would be helpful in further study of the plant parts and research and development in field of medicine and therapeutic significance.

REFERENCES

Anonymous. Chitraka. In: The Ayurvedic Pharmacopoeia of India, Part- I, Volume - III. 13.

Anonymous. Quality Standard of Indian Medicinal Plants. Vol-3. Indian Council of Medical Research, New Delhi (2005) 167.

Anonymous. The Useful Plants of India. CSIR, Publication and Information Directorate, New Delhi (1992) 132.

Baker J.T., Borris R.P., Carte B., *et al.* Natural Product Drug Discovery and Development: New Perspective on International Collaboration. J Natural Products. 1995; 58: 1325-1357.

Banerjee S.K., Chakravarti R.N., *et al.* Constituents of Root Bark of *Clerodendrum serratum*. J Phytochemistry. 1969; 8: 515.

Babenko N.A., Shakhonp E.G. Effects of Flavonoids on Sphingolipid Turnover in the Toxin-Damaged Liver and Liver Cells. J Lipids Health Dis. 2008; 7: 1-11.

Bhujbal S.S., Kewatkar S., More L.S., Patil M.J. Antioxidant Effects of Roots of *Clerodendrum serratum* Linn., Pharmacognosy Research. 2009; 1: 294-298.

Fuchs J., Milbradt R. Skin Anti-inflammatory Activity of Apigenin-7-Glucoside in Rats. J Arzneimittelforschung, 1993; 3: 370-372.

Harbone J.B. Phytochemical Methods, Guide to Modern Techniques of Plant Analysis. 2nd ed. Chapman and Hall, London (1984) 37-76, 100-128.

Havsteen B. Flavonoid, a Class of Natural Products of High Pharmacological Potency. J Biochem Pharmacol. 1983; 32: 1141-1148.

Hazekamp A., Verpoorte R. Isolation of a Bronchodilator Flavonoids from the Thai Medicinal Plant *Clerodendrum petasites*. J Ethnopharmacology. 2001; 78: 45-49.

Khan M.N., Ngassapa O. and Matee M.I.N. Antimicrobial Activity of Tanzanian Chewing Sticks against Oral Pathogenic Microbes. Pharm Biol. 2000; 38: 235-240

Kirtikar K.R., Basu B.D. Indian Medicinal Plants. Lalit M Basu, Allahabad (1991) 3:2066-2068.

Mabberley D.J. Mabberley's Plant. 3rd edition. Cambridge University Press, United Kingdom (2008).

Mackie and McCartney. Practical Medical Microbiology. Churchill Livingstone Medical Division of Pearson Professional Limited, New York (1996) 152.

Macroscopy. Available from http://findmeacure.com/2010/12/27/clerodendrum-serratum.

Mann J., Horbone J.B., *et al.* Natural Products: their Chemistry and Biological Significance. 1st ed. Longman Scientific and Technical, London (1984) 289-331, 361-369.

Narayanan N., Thirugnanasambantham P., Viswanathan S., Vijayasekaran V., Sukumar E. Antinociceptive, Anti-inflammatory and Antipyretic Effects of Ethanol Extract of *Clerodendrum serratum* Roots in Experimental Animals. J Ethnopharmacology. 1999; 65: 237-241.

Patil C.S., Singh V., Satyanarayan P.S.V., Jain N.K., Singh A., Kulkarni S.K. Protective Effect of Flavonoids against Ageing & Lipopolysaccharide Induced Cognitive Impairment in Mice. J Pharmacology. 2003; 69: 59-67.

Pereira A.P., Ferreira I.C., Marcellino F., Valentao P., Andrade P.B., Seabra R., Estevinho L., Bento A., Pereira A.J. Phenolic Compounds and Antimicrobial Activity of Olive (*Oleaeuropea* L. V. Cobrancosa) leaves. J Molecules. 2007; 12: 1153-1162.

Rahman M.M., Sand G., Gray A.I. Isoflavanones from *Uraria picta* and their Antimicrobial Activity. Phytochemistry. 2007; 12 Suppl 68: 1692-1697.

Reddy P.S., Jamil K., Madhusudhan P., *et al.* Antibacterial Activity of Isolates from *Piper longum* and *Taxus baccata*. Pharmaceutical Biology. 2001; 39: 236-238.

Shrivastava N., Patel T. *Clerodendrum* and Heathcare: An Overview. Medicinal and Aromatic Plant Science and Biotechnology. 2007; 1: 142-150.

Shrivastava N., Patel T. *Clerodendrum* and Heathcare: An Overview Part-II. Phytochemistry and Technology. J Medicinal and Aromatic Plant Science and Biotechnology.

Steane D.A., Scotland R.W., Mabberley D.J., Olmstead R.G. Molecular Systematics of *Clerodendrum* (Lamiaceae): Its Sequences and Total Evidence. American J Botany. 1999; 86, 98-107.

Taxonomy and macroscopy. Available from http://www.zipcodezoo.com/Plants/C/ Clerodendrum_serratum.

Taxonomy and pollination. Available from http://en.wikipedia.org/wiki/Clerodendrum.

Vidyai S.M., Nagori B.P., Gupta R.N., Bhatnagar S.N. Evaluation of Anti-inflammatory, Analgesic and Anti-cancer Activity of Stem Bark Extracts of *Prosopis cinerararia*. Indian J Nat Prod. 2005; 21; 35-39.

Zalke A.S., Kulkarni A.V., Shirode D.S., Duraiswamy B. In vivo anticancer activity of *Clerodendrum serratum* (L), Research Journal of Pharmaceutical, Biological and Chemical Sciences. 2010; 1(3): 89.